

National Marine Manufacturers Association

ECONOMIC SIGNIFICANCE OF RECREATIONAL BOATING IN MISSOURI

nmma.org



Number of Recreational Boats*	290,217
Recreational Boating Industry Businesses	726
Total Jobs	23,976
Annual Recreational Boating-Related Spending	\$1.3 BILLION

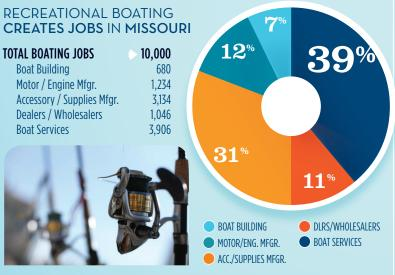
RECREATIONAL BOATS IN MISSOURI

TOTAL BOATS*	> 290,217			
REGISTERED BOATS	290,217			
Power boats	242,273 🚽			
PWCs	42,163			
Sailboats	3,511	POWER BOATS	PWCs	SAILBOA
Other Boats	2,270	83%	15%	1 %
HOUSEHOLDS PER BOAT	8.2	00	19.	1
* Total boats are registered boats a	is reported by states to the L			






* lotal boats are registered boats as reported by states to the USCG.

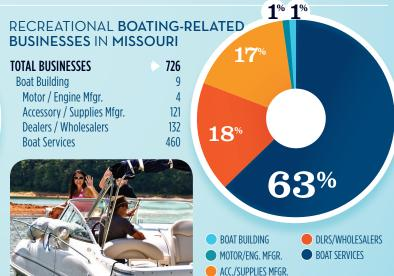


ESTIMATED JOBS IMPACT OF RECREATIONAL BOATING-RELATED SPENDING IN MISSOURI

EST. TOTAL JOBS	23,976	
EST. TOTAL LABOR INCOME	MILLIONS \$994.6	
Est. Direct Income	\$402.9	
Est. Indirect Income	\$249.2	
Est. Induced Income	\$342.5	
Est. Induced Income	\$342.5	







RECREATIONAL BOATING INDUSTRY SALES IN MISSOURI

Boat Building	millions \$110.9
Motor / Engine Mfgr.	\$719.1
Accessory / Supplies Mfg	r. \$477.5
TOTAL MFGR. SALES	\$1,307.6
Dealers / Wholesalers	\$495.6
Boat Services	\$742.8
TOTAL RETAIL & SERVICES	SALES \$1,238.4
🔵 BOAT BUILDING 🛛 🔴 I	DLRS/WHOLESALERS
MOTOR/ENG. MFGR.	BOAT SERVICES
ACC./SUPPLIES MFGR.	



Source: NMMA's Center of Knowledge; Recreational Marine Research Center at Michigan State University